Piper Jaffray 30th Annual Healthcare Conference

Jon Stonehouse Chief Executive Officer Dr. William Sheridan Chief Medical Officer

November 27, 2018



Forward Looking Statements

BioCryst's presentation may contain forward-looking statements, including statements regarding future results, performance or achievements. These statements involve known and unknown risks, uncertainties and other factors that may cause BioCryst's actual results, performance or achievements to be materially different from any future results, performance or achievements expressed or implied by the forwardlooking statements. These statements reflect BioCryst's current views with respect to future events and are based on assumptions and are subject to risks and uncertainties. Given these uncertainties, you should not place undue reliance on these forward-looking statements. Some of the factors that could affect the forward-looking statements contained herein include: that the remaining cohorts of the ongoing ZENITH-1 trial may not be completed as expected; that the current results of the ZENITH-1 trial may not be predictive of future results, including the results of the remaining cohorts of ZENITH-1 and the APeX-2, APeX-S, and APeX-J trials; that developing BCX7353 for acute or prophylactic treatment may take longer or be more expensive than planned or may ultimately be unsuccessful; that producing a commercial formulation of BCX7353 may take longer than expected or may not occur as planned; that the Food and Drug Administration or other regulatory agencies may require additional studies beyond the studies currently planned, may not support trial designs, or may not provide regulatory clearances, which could result in delay of planned clinical trials; that we may never obtain market approval for BCX7353 or that commercialization of BCX7353 may ultimately be unsuccessful. Please refer to the documents BioCryst files periodically with the Securities and Exchange Commission, specifically BioCryst's most recent Annual Report on Form 10-K, Quarterly Reports on Form 10-Q, and Current Reports on Form 8-K, all of which identify important factors that could cause the actual results to differ materially from those contained in BioCryst's projections and forward-looking statements.



Delivering extraordinary Empowering ordinary

BioCryst develops novel oral medicines designed to treat rare disease to help patients experience a normal quality of life.

BioCryst's Robust Pipeline

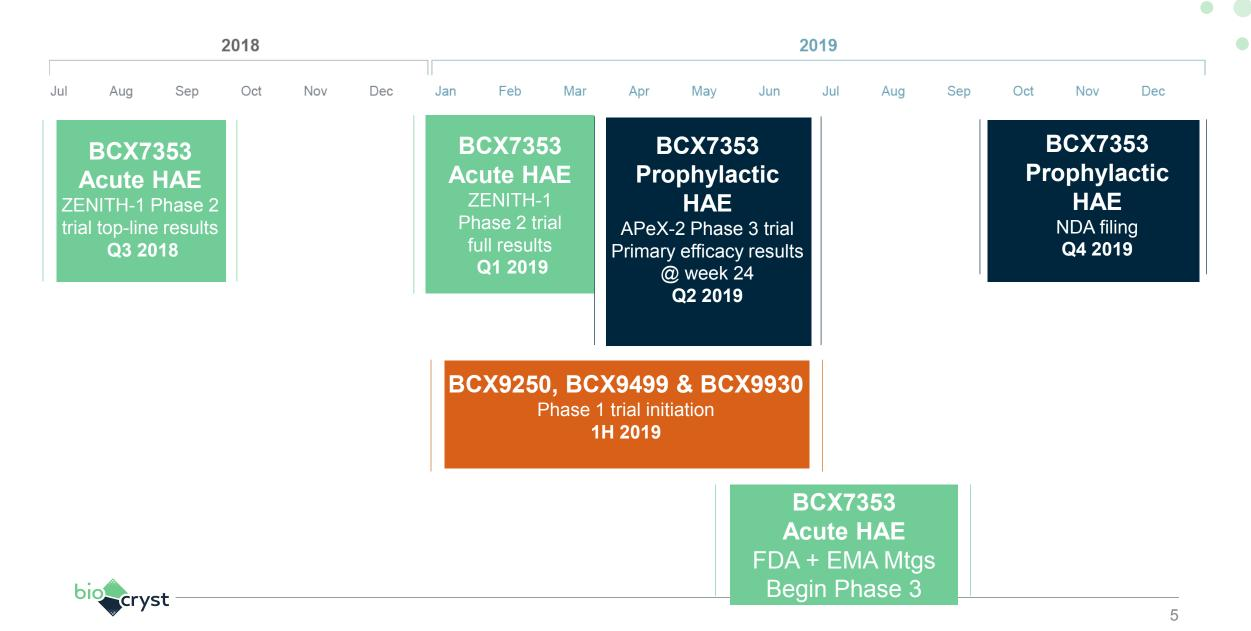
	Lead Optimization	Pre-clinical	Phase 1	Phase 2	Phase 3	Filed	Approved
STRATEGY: Develop oral therapies for life-threatening, rare diseases							
BCX7353 – Oral Capsule (Prophylactic HAE)							
BCX7353 – Oral Formulation (Acute HAE)							
BCX9250 & BCX9499 (FOP)							
Other rare diseases							
SUPPORTING ASSETS: Externally funded, potential for capital infusions							
RAPIVAB® (peramivir injection)*							
Galidesivir (Broad spectrum antiviral) I.V.							

*Licensed to Seqirus, Shionogi and Green Cross



••••

Multiple Anticipated Milestones



Cash Position & 2018 Guidance (in Millions)

Cash & investments at December 31, 2017	\$159			
Cash & investments at September 30, 2018	\$151			
Senior Credit Facility ^A	\$30			
FY 2018 GUIDANCE(stand-alone, as revised on July 11, 2018)				
	1 July 11, 2010)			
Operating cash utilization	\$85 – 105			

A - Credit Facility was enhanced in July 2018.

B - Excludes equity-based compensation.



Regulatory Agency Status for BCX7353



- Orphan Drug Designation 2017
- EOP2 2017
- Fast Track Designation



- Orphan Drug Designation 2018
- National Scientific Advice 2018
- Scientific Advice Process (EOP2 Equivalent) 2017



 UK Promising Innovative Medicine (PIM) 2018

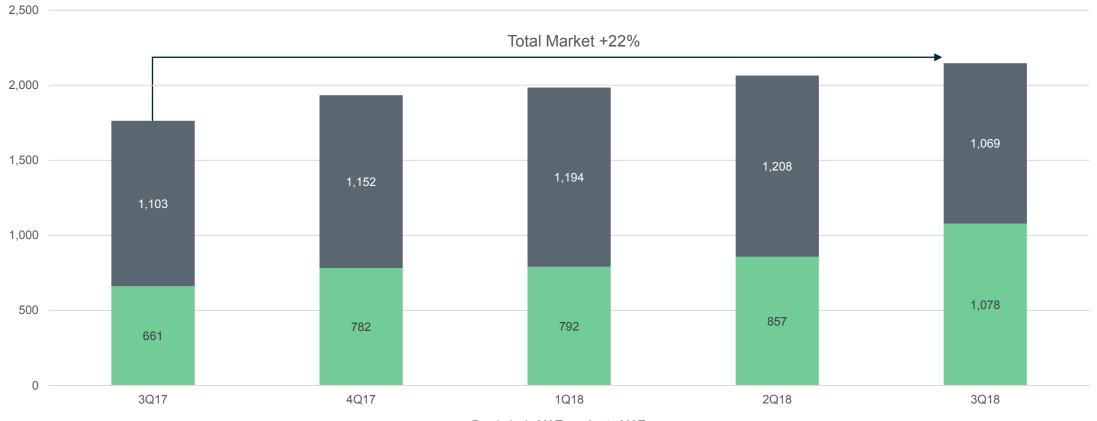


- Formal Consultation Process (EOP2 equivalent) 2018
- Sakigake Designation 2015



Annualized HAE Sales Over \$2.1B Through 3Q18

New product launches driving prophylaxis past 50% of MAT sales



Global HAE Sales (MAT \$M)

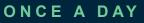
Prophylaxis MAT Acute MAT



Sales based on actual reported sales for Shire products; actual reported sales for Pharming through 2Q19 and estimates through Q3; and estimates for CSL products based on publicly reported data and comments in 2017 and 2018.

BCX7353 - A New Approach to Hereditary Angioedema Treatment

ANNUAL TREATMENT





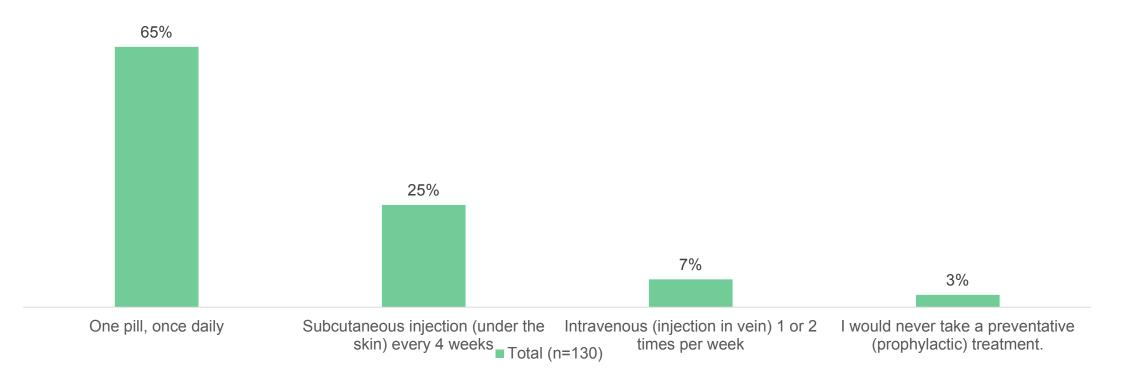
Unpredictable, debilitating, potentially life-threatening swelling attacks

1 in 50,000 people affected worldwide

>\$2 Billion global market opportunity BCX7353 is an oral once daily selective inhibitor of plasma kallikrein currently in Phase 3

HAE patients want oral prophylaxis

Two-thirds would prefer daily oral therapy



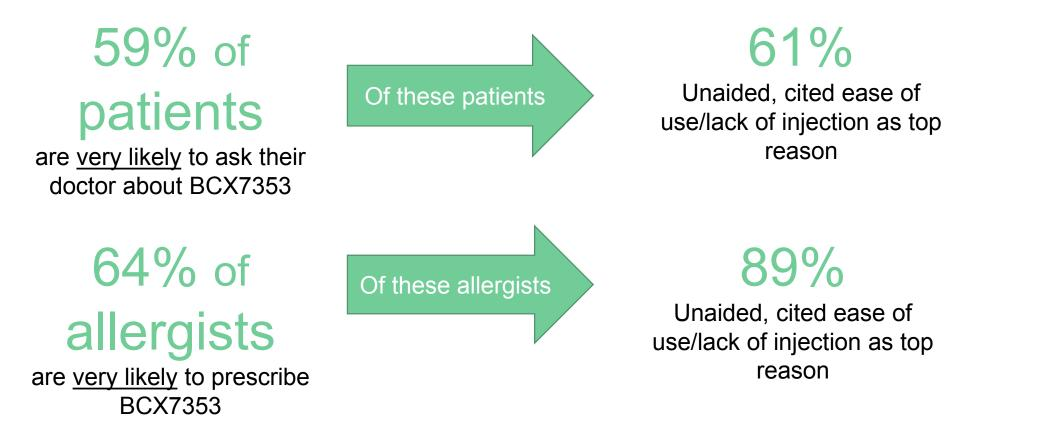
Source: BCRX market research; n=130 adult patients diagnosed with HAE in the US

Question: When thinking about taking a medication to prevent your HAE attacks (prophylactic treatment), which medication would you prefer assuming each is equally safe and effective and costs the same amount per year?



Patients and HCPs are attracted to BCX7353

A profile similar to APeX-1 results will draw strong interest



Source: BCRX market research; n=101 adult patients diagnosed with HAE in the US and n=101 Allergist/immunologists treating HAE patients in the US. BCX7353 profile tested with 75% attack reduction and possibility of mild gastrointestinal side effects.

Patient question: Please assume that Treatment X is FDA-approved and has comparable pricing and insurance access as available alternatives. How likely are you to ask your physician about Treatment X? Allergist Question: Please assume that Treatment X is FDA-approved and has comparable pricing and insurance access as available alternatives. How likely are you to prescribe Treatment X to treat your HAE patients? Very likely = 6 or 7 on 7-point scale

BCX7353 Phase 2 APeX-1 Trial Published, Phase 3 APeX-2 Trial Fully Enrolled

The NEW ENGLAND JOURNAL of MEDICINE

ORIGINAL ARTICLE

Oral Plasma Kallikrein Inhibitor for Prophylaxis in Hereditary Angioedema

E. Aygören-Pürsün, A. Bygum, V. Grivcheva-Panovska, M. Magerl, J. Graff, U.C. Steiner, O. Fain, A. Huissoon, T. Kinaciyan, H. Farkas, R. Lleonart, H.J. Longhurst, W. Rae, M. Triggiani, W. Aberer, M. Cancian, A. Zanichelli, W.B. Smith, M.L. Baeza, A. Du-Thanh, M. Gompels, T. Gonzalez-Quevedo, J. Greve, M. Guilarte, C. Katelaris, S. Dobo, M. Cornpropst, D. Clemons, L. Fang, P. Collis, W. Sheridan, M. Maurer, and M. Cicardi

Aygoren-Pursun, E. et al 2018 <u>N Engl J Med</u> **379**(4): 352-362



<u>ΔPex</u>

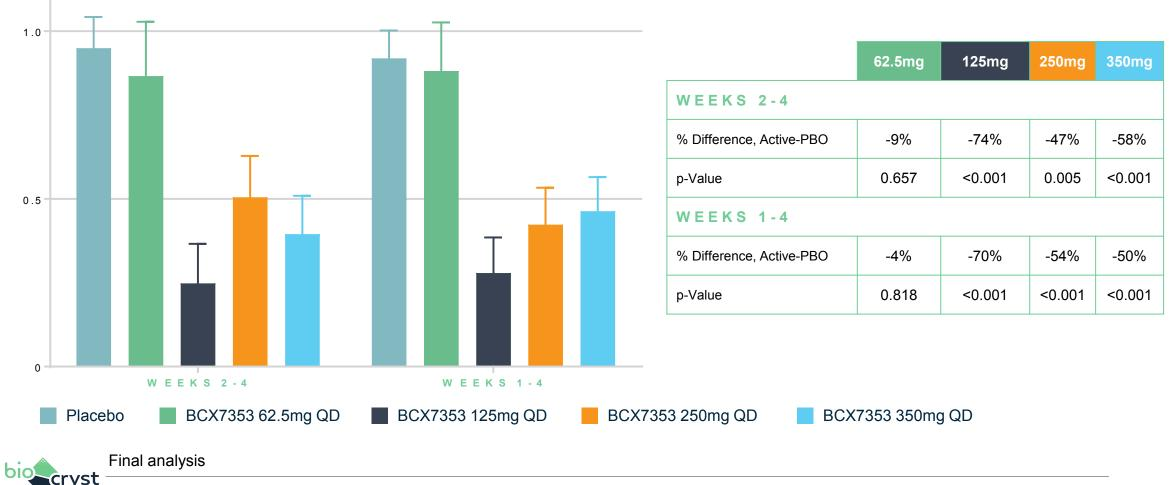
 $N \cong 32$ BCX7353 110 mg QD*

 $N \cong 32$ Placebo QD

Final analysis @ week 24

APeX-1: Overall Angioedema Attack Rate per Week, • • PP Population, Weeks 2-4 and 1-4

Attack Rate: LS Mean Attacks/Week



APeX-1: Treatment-Emergent Adverse Event Summary

Category	62.5 mg N = 7	125 mg N = 14	250 mg N = 14	350 mg N = 18	Placebo N = 22
Subjects with any TEAE ¹ , n (%)	4 (57)	7 (50)	11 (79)	14 (78)	15 (68)
Subjects with any Serious AE, n (%)	0	0	1 (7) ²	0	0
Subjects with Drug-Related Grade 3AE, n (%)	0	0	0	1 (6)	0
Subjects with AE Leading to D/C from Study Drug, n (%)	0	0	0	3 (17)	0
Non-drug-related, n (%)	0	0	0	1 (6) ³	0
Drug-related, n (%)	0	0	0	2 (11) ^{4,5}	0

¹ TEAE- treatment-emergent adverse event.

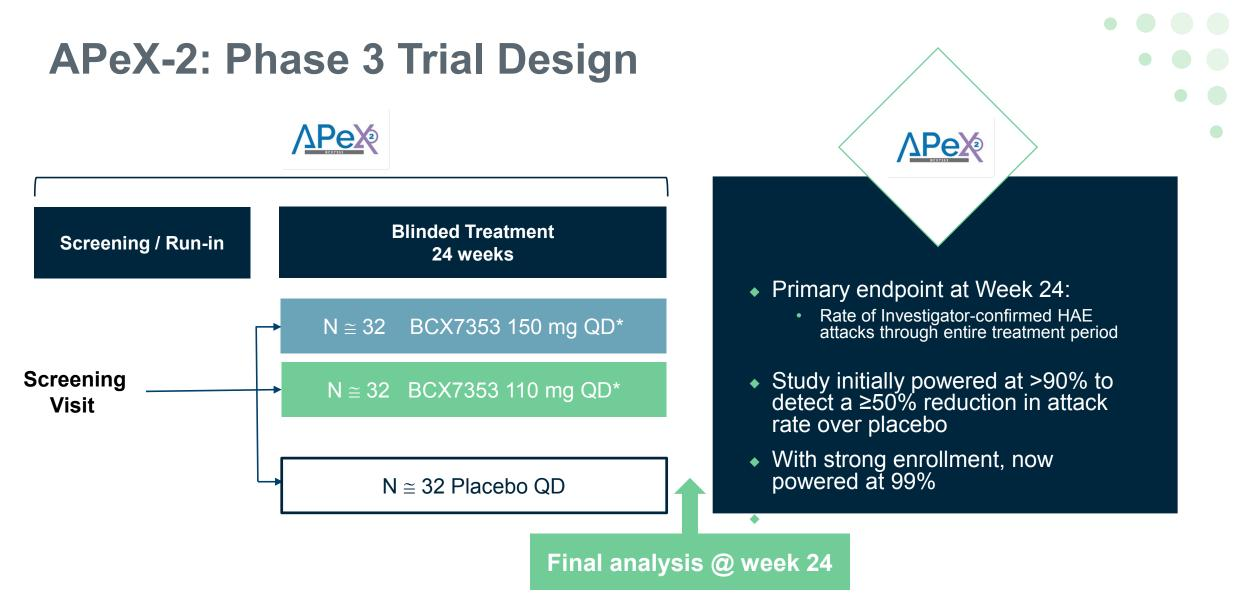
² GI infection- investigator assessed as unrelated to study drug. Abdominal symptoms similar to several previous non-HAE-attack episodes occurring over past 3 years resulting in severe vomiting and diarrhea. Pt presented to ER and hospitalized for IV fluids and antiemetics as a precaution. No HAE acute attack meds given. Recovered and discharged the following day. Missed 1 day of dosing due to event.

³ Pre-existing liver disorder (improved from baseline, but persisting). Previously reported in 1st interim analysis.

⁴ n=1 Gastroenteritis with liver disorder (both assessed as related) (elevated ALT 1.9x ULN, GGT 5.4x ULN and ALP 1.6x ULN, with normal AST and bilirubin). Previously reported in 1st interim analysis.


⁵ n=1 Vomiting/abdominal cramps. Previously reported in 2nd interim analysis.





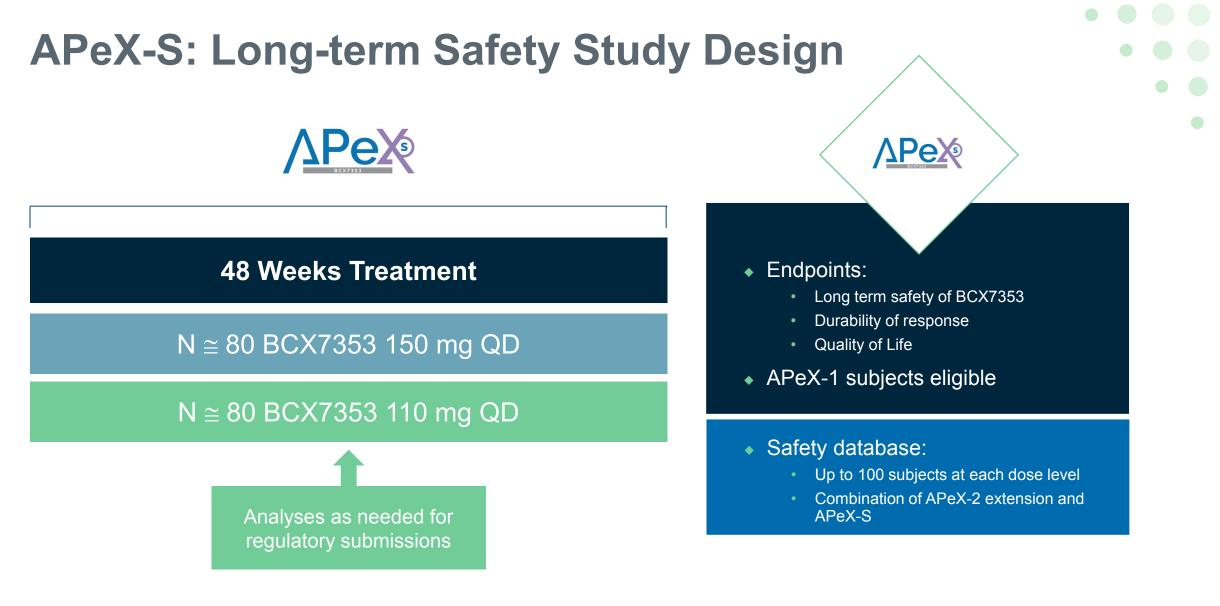
*Doses in Phase 2 APeX-1 were shown as the dihydrochloride salt: 150 mg = 175 mg dihydrochloride salt; 110 mg = 125 mg dihydrochloride salt





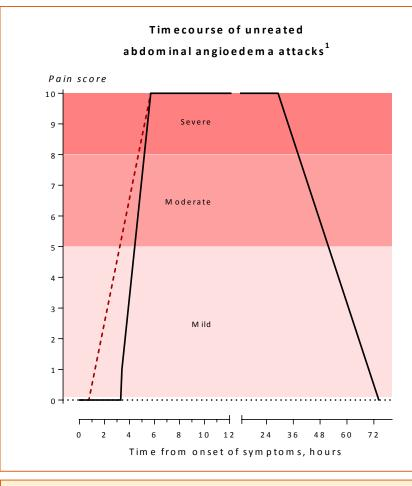
*Doses in Phase 2 APeX-1 were shown as the dihydrochloride salt: 150 mg = 175 mg dihydrochloride salt; 110 mg = 125 mg dihydrochloride salt





*Doses in Phase 2 APeX-1 were shown as the dihydrochloride salt: 150 mg = 175 mg dihydrochloride salt; 110 mg = 125 mg dihydrochloride salt





¹ Modified from Bork, K. 2006. <u>Am J Gastroenterol</u> **101**(3): 619-627

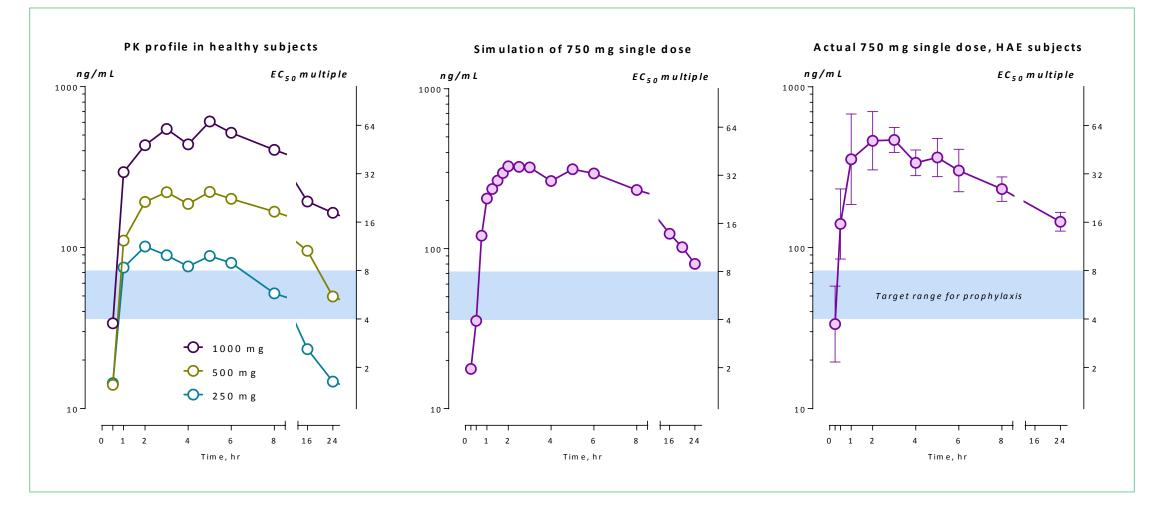
Original Article

US Hereditary Angioedema Association Medical Advisory Board 2013 Recommendations for the Management of Hereditary Angioedema Due to C1 Inhibitor Deficiency

Bruce L. Zuraw, MD^{a,b}, Aleena Banerji, MD^c, Jonathan A. Bernstein, MD^d, Paula J. Busse, MD^e, Sandra C. Christiansen, MD^{a,f}, Mark Davis-Lorton, MD^g, Michael M. Frank, MD^h, Henry H. Li, MDⁱ, William R. Lumry, MD^j, and Marc Riedl, MD^k La Jolla, San Diego, and Los Angeles, Calif; Boston, Mass; Cincinnati, Ohio; New York and Mineola, NY; Durham, NC; Chevy Chase, Md; and Dallas, Tex

"On-demand treatment of attacks is most effective when administered early in the attack. Patients should be counseled to treat as soon as the attack is clearly recognized."²

² Zuraw, B. L. 2013 J Allergy Clin Immunol Pract 1(5): 458-467



Data shown are means for healthy subjects and simulation and mean (SD) for HAE subjects

ZENITH-1 is Unique – Designed to Conform with Current Treatment Paradigm of On-demand Rx

Drug Study	Cinryze CHANGE	Berinert IMPACT-1	Kalbitor EDEMA-3	Firazyr FAST-3	Ruconest C-1310 Trial	BCX7353 ZENITH-1
Years subjects enrolled	2005-2007	2005-2007	2005-2007	2009-2010	2011-2012	2017-2018
Route	IV infusion	IV infusion	SC injection	SC injection	IV infusion	PO (liquid)
Duration of symptoms prior to Rx	≤ 4 hours	≤ 5 hours	≤8 hours	6 to 12 hours	≤ 4 hours	≤ 1 hour
Location of treatment	Clinic	Clinic	Clinic	Clinic	Clinic	Home
Duration of observation by HCP	≥ 4 hours	≥ 4 hours	≥ 4 hours	≥ 8 hours	6 hours	none
Treatment administration	НСР	НСР	НСР	НСР	НСР	Patient
Availability of self- administered rescue Rx	None	None	None	None	None	icatibant pdC1INH rhC1INH
Availability of HCP- administered rescue Rx	Second dose of blinded study drug	Second dose of blinded study drug	Opiates, antiemetics	icatibant pdC1NH	rhC1INH icatibant pdC1NH ecallantide	icatibant pdC1INH rhC1INH



ZENITH-1 Phase 2 – Results for Part 1, 750 mg

Implementation successfully met the objective of early treatment after symptom onset

/	Screening	Treatment	Follow-Up	Subjects in Part 1		Ν
		Sequence 1: A, P,		Subjects randomized		36
			End of	Subjects treated		33
	Screening Visit	Sequence 2: P, A,	A Study Visit	Completed 3 on-study attacks		30
		Sequence 3: A, A,	P			
	A- Active BCX7353; P- Placebo					
	Trial part	Dose level	N of subjects	Attacks in Part 1	BCX7353	Placebo
	Part 1	750 mg	36	Attacks treated, N	64	31
	Part 2	500 mg	12	Time from onset of		
	Part 3	250 mg	12	symptoms to study drug administration, min	35 (10-90)	35 (10-90)
	Total		60	median (range)	()	()
				Baseline mean VAS score	14	15
	cryst					24

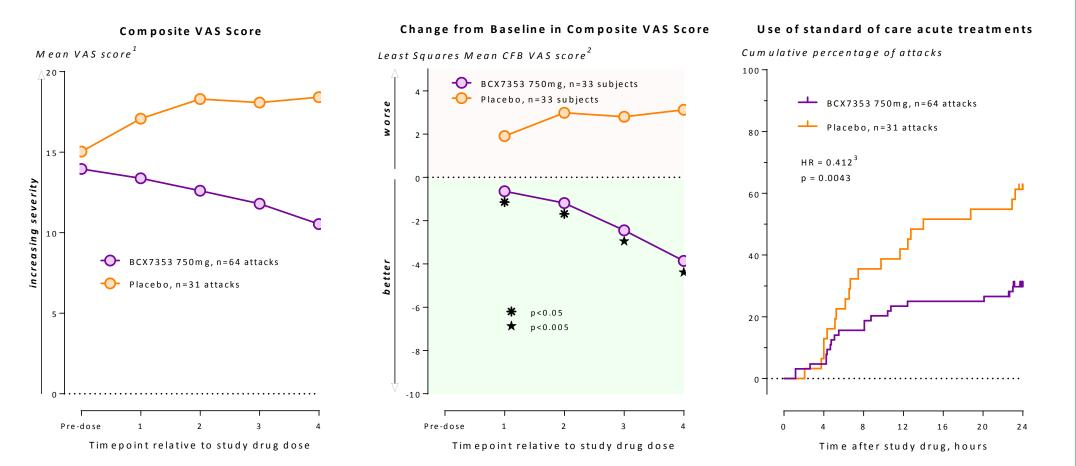
BCX7353 Showed Clinically Meaningful and Statistically Significant Benefits



BCX7353	Placebo	Difference	P value
		Difference	P value
-3.9	+3.1	-6.98	0.0024
67.7%	46.7%	+21.0%	0.0387
62.5%	35.5%	+27.0%	0.0125
1 hr	2 hr	-1 hr	0.0452
8hr	24hr	-16hr	0.0671
23.1 hr	23.6 hr	-0.5 hr	0.6767
29.7%	61.3%	-31.6%	0.0029
> 24 hr	14hr	> +10 hr	0.0043
69.4%	50.0%	+19.4%	0.0552
64.1%	32.3%	+31.8%	0.0038
64.1%	35.5%	+28.6%	0.0092
82.3%	60.0%	+22.3%	0.0192
5.1 hr	19.4 hr	-14.3 hr	0.0978
35.1 hr	41.3 hr	-6.2 hr	0.8900
	67.7% 62.5% 1 hr 8hr 23.1 hr 29.7% > 24 hr 69.4% 64.1% 64.1% 82.3% 5.1 hr	67.7% $46.7%$ $62.5%$ $35.5%$ $1 hr$ $2 hr$ $1 hr$ $2 hr$ $8hr$ $24hr$ $23.1 hr$ $23.6 hr$ $29.7%$ $61.3%$ $29.7%$ $61.3%$ $69.4%$ $50.0%$ $64.1%$ $32.3%$ $64.1%$ $35.5%$ $82.3%$ $60.0%$ $5.1 hr$ $19.4 hr$	67.7% $46.7%$ $+21.0%$ $62.5%$ $35.5%$ $+27.0%$ $1 hr$ $2 hr$ $-1 hr$ $8hr$ $24hr$ $-16hr$ $23.1 hr$ $23.6 hr$ $-0.5 hr$ $29.7%$ $61.3%$ $-31.6%$ $29.7%$ $61.3%$ $-31.6%$ $69.4%$ $50.0%$ $+19.4%$ $64.1%$ $32.3%$ $+31.8%$ $64.1%$ $35.5%$ $+28.6%$ $82.3%$ $60.0%$ $+22.3%$ $5.1 hr$ $19.4 hr$ $-14.3 hr$



Rapid and Sustained Benefit from BCX7353



Values after standard of care treatments are excluded.

¹ The 3-symptom composite VAS was calculated as the average of three individual VAS scores of abdominal pain, cutaneous pain, and cutaneous swelling.

² Comparisons were performed separately at each time point using a mixed effect linear model including treatment, period and sequence as fixed effects, subject within sequence as a random effect, and predose 3-symptom composite VAS score as a covariate.

³ Cox regression model for analysis of clustered data with time to event as the dependent variable and fixed effects for treatment, sequence and period. Subject was included in the model as a cluster variable.

BCX7353 Safe and Well Tolerated in ZENITH-1

Category	BCX7353	Placebo
Number of subjects	33	31
Number of attacks treated*	64	31
Number of attacks with a reported treatment-emergent adverse events (TEAE)	16 (25.0%)	7 (22.6%)
Number of attacks with a serious TEAEs	0	1 (3.2%)
Number of attacks with a drug-related TEAEs as assessed by investigator	7 (10.9%)	4 (12.9%)
Number of attacks with TEAEs leading to permanent discontinuation from study drug	1 (1.6%) ‡	1 (3.2%) §
Number of attacks with TEAEs of Grade 3 or Grade 4	0	0
Number of attacks with TE lab abnormalities of Grade 2, 3, or 4	0	0
Number of attacks with drug-related TEAEs of Grade 3 or 4	0	0
Number of attacks with drug-related serious TEAEs	0	0
Most common adverse events		
Nasopharyngitis	4 (6.3%)	1 (3.2%)
Diarrhea	3 (4.7%)	0
Headache	3 (4.7%)	0

* To account for observation bias, the reported rates take into account the proportion of time considered treatment emergent for BCX7353 and the proportion of time considered treatment emergent for placebo, by using the denominator of number of attacks treated.

‡ Discontinuation on BCX7353 occurred in a subject who developed a small red macule on the forearm 11 hours after taking BCX7353 for an HAE attack occurring in the same anatomic location. The macule lasted for 4 hours and resolved without treatment.

§ Discontinuation on placebo occurred in a subject who experienced abdominal pain on both active and placebo drug. The decision to stop study drug occurred after the placebo dose.



BioCryst Positioned for Success with Multiple Upcoming Data Milestones

- Building a company to develop novel oral therapies for rare diseases, which help patients experience a normal quality of life
- Starting with kallikrein inhibitors for HAE
 - BCX7353 for both prophylaxis and acute therapy
 - First oral therapy—a big deal for patients
 - Strong safety and efficacy profile in clinical trials
- Pipeline behind 7353—Into the clinic next year
 - FOP
 - Additional indication
- Well capitalized
- Next 18 months: ZENITH-1, APeX-2, APeX-S, BCX7353 NDA + MAA, new program(s) in clinic



Piper Jaffray 30th Annual Healthcare Conference

Jon Stonehouse Chief Executive Officer Dr. William Sheridan Chief Medical Officer

November 27, 2018

